

# Outcropping





Visit one of our showrooms or learn more at kingsmaterial.com

# Outcropping

#### **GENERAL NOTES**

Rosetta is a fully engineered system, capable of performing in any structural application.




### **FEATURES**


- · Beautiful weathered stone textures.
- Consistent dimensions = fast installation.
- Quality materials = long term durability.
- Engineered, interlocking units suitable for any application.
- Multiple natural color blends.

### DETAILS

### Pallet A: 18 s.f., 4,000 lbs



#### Pallet B: 18 s.f., 4,000 lbs



Pallet C: 18s.f., 4,000 lbs





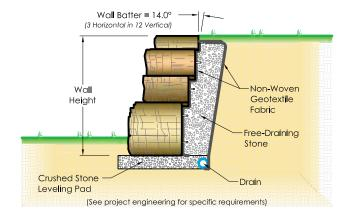


6"x 3"



18"x 5"





Pre-drawn patterns and custom layout software save time in estimating and installation.

| 4 x 1 |         | 4.5 x 1 |       | 3 x 0.5 2 x 0.5   |               | 4                  | 4.5 x 1 |  |
|-------|---------|---------|-------|-------------------|---------------|--------------------|---------|--|
|       | 3 x 1   |         | 4 x 1 | 5 x 1.5           |               | 6 x 1              |         |  |
|       | 6 x 1   | 5 x 1   |       | 4 x 0.5           | <del></del> - | 3 x 0.5<br>4 x 0.5 | -       |  |
|       | 3.5 x 1 |         | 4 x 2 | 2 x 0.5<br>3 x 0. |               |                    | 5.5 x 1 |  |
|       | 5 x 1   |         | 4 X Z | 5.5 x 1           |               |                    | 3.5 x 1 |  |